EPSON MS Academy

2024

EPSON Deutschland GmbH Manufacturing Solutions | MS Academy Halskestr. 30 | 40880 Ratingen EPSON MS Academy: academy.ms@epson.de http://www.epson.de/robots/



Welcome to the EPSON MS Academy

Dear robot enthusiast,

Thank you for your interest in training at EPSON MANUFACTURING SOLUTIONS ACADEMY.

Our sophisticated training concept gives you the opportunity to train comprehensively and effectively as a specialist in Epson robot technology. A consistently limited number of participants is a prerequisite for this. Small groups enable fast and efficient learning for optimum utilisation of the many options your Epson robots can offer you.

Besides theoretical knowledge, our training centre in Ratingen also includes an extensive practical component involving real robots. Practice sessions reinforce what has been learnt. Our trainers will take adequate time to answer your questions concisely and accurately. On request, we can also draw up a complete training concept tailored to your needs.

Would you like to gain some initial impressions about automation with Epson robots, or are you keener to learn more about the performance and capabilities of the machines? We shall also be pleased to visit you on site – complete with robot.

Our sales engineers will be ready to answer your specific questions and can usually estimate feasibilities too.

Diving real robots.

NOT FOUND SUITABLE TRAINING?

That's no problem for us either! We shall be pleased to customise training content with you – so you and your staff can get exactly what you need.

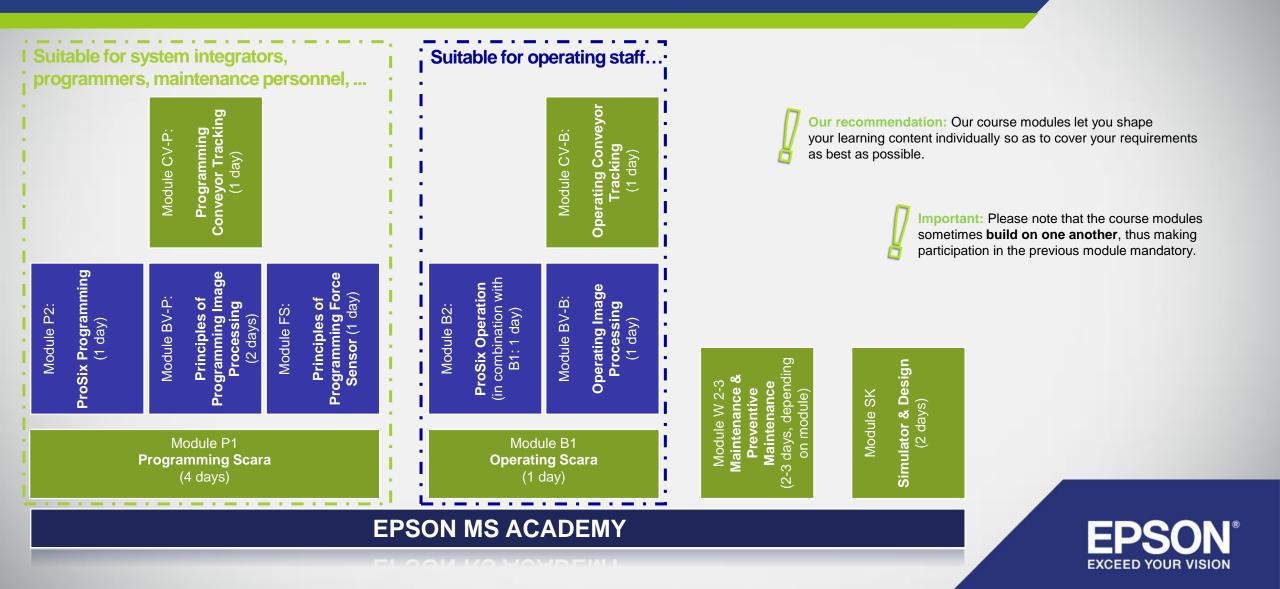
Your

EPSON Manufacturing Solutions Team



Our recommendation: For our current schedules, please consult our website at: http://www.epson.de/robots/

Step by Step to Expert Knowledge



EPSON RC+ Programming Training

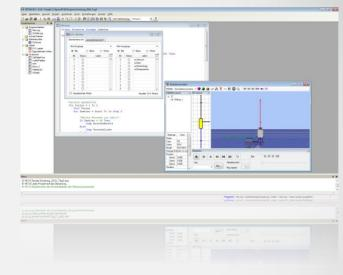
Course module **P1+2**

The participant will acquire advanced user knowledge of RC+ programming on the EPSON robot control and can develop and independently implement applications from the handling technology.

Target group:	Programmer, maintenance personnel		
Models:	Scara robots of the G / T / LS / RS series as well as 6-axis robots (ProSix) Controls: RC90 / RC180 / RC700(-A)		
Content:	 Working with RC+ software and the RC+ simulator Various coordinate systems of the robot Teaching, editing and calculating positions Travel commands, commands for palletising Handling of variables, digital I/O handling, remote functions (Fieldbus) Program structuring & control, multitasking, The training offers an interesting alternation between theory and practical exercises. 		
Duration:	Module P1 Module P2	Scara: ProSix:	4 days (usually MonThurs.) + 1 extra day (Friday)
Price:	Module P1 Module P2	Scara: ProSix:	1.720 euros / person for 4 days 2.150 euros / person for 5 days
umber of participants:	8 participants		
Prerequisites:	Basic knowledge of a high-level programming language such as BASIC, C++ or experience in PLC programming		

All participation fees apply for our training centre in Ratingen plus statutory VAT. Lunch and drinks are included in the participation fees.

Max. nu



Our recommendation: Bring your own laptop

to the training. You can install the software directly at us – so can have your work tool ready for use straight away.

For your information: The additional day for the ProSix series can also be booked as a single course day.



EPSON VisionGuide for Programmers



Target group:	Programmer, maintenance personnel	
Models:	CV1 / CV2	
Content:	 Principles of image processing Introduction to hardware Settings in EPSON RC+ Use of various tools (Blob, Correlation, Geometric) Calibration of a stationary camera Programming (VRUN, VGET, VSET) The training offers an interesting alternation between theory and practical exercises. 	
Duration:	2 days	
Price:	860 euros / person	
ax. number of participants:	4 participants	
Prerequisites:	Course module P1 "RC+ Programming Training"	

Ma

All participation fees apply for our training centre in Ratingen plus statutory VAT. Lunch and drinks are included in the participation fees.



Our recommendation: Bring your **own laptop** to the training. You can install the software directly at us so can have your work tool ready for use straight away.



Course module

BV-P

EPSON RC+ ConveyorTracking for Programmers

Participants acquire basic knowledge for commissioning, programming and calibrating the conveyor tracking system in conjunction with the EPSON VisionGuide image processing.

Target	t arc	in the second se
aluci	i ui u	up.

Programmer, maintenance personnel

 Introduction to hardware Settings in EPSON RC+ Explanation of sensor tracking and camera tracking Calibrating a camera outside the robot working area Calibrating a conveyor tracking system Programming commands Program examples for sensor tracking and camera tracking The training offers an interesting alternation between theory and practical exercises.
1 day
430 euros / person
4 participants
Course module P1 "RC+ Programming Training" plus Course module BV-P "EPSON VisionGuide for Programmers"

All participation fees apply for our training centre in Ratingen plus statutory VAT. Lunch and drinks are included in the participation fees.



Our recommendation: Bring your **own laptop** to the training. You can install the software directly at us – so can have your work tool ready for use straight away.



Course module

CV-P

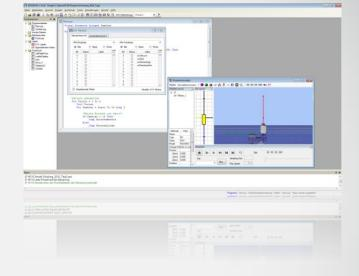
EPSON RC+ Simulator/Design Training

Course module

SK

Participants acquire basic knowledge in working with the RC+ programming software, robot principles as well as basic recommendations for designing a robot cell.

Target group:	Project planning, design (mechanics & electrics)
Models:	Scara robots of the G / T / LS / RS series as well as 6-axis robots (ProSix) Controls: RC90 / RC180 / RC700(-A)
Content:	 Presentation of the main components in the robot system and kinematic structure of the manipulator Aspects of safety technology and accident prevention Working with the simulator Explanation of the fundamental commands for motion control with the most important additional functions Mechanical structure of a robot cell Exercises on the content learned
Duration:	2 days
Price:	860 euros / person
mber of participants:	8 participants
Prerequisites:	None



Our recommendation: Bring your own laptop to the training. You can install the software directly at us – so can have your work tool ready for use straight away.



All participation fees apply for our training centre in Ratingen plus statutory VAT. Lunch and drinks are included in the participation fees.

Max. nun

EPSON Maintenance Training 2-day

Course module

Participants can correctly commission the EPSON robot system with the robot control as well as plan maintenance measures on the manipulator and control and carry out repairs independently.

Target group:	Maintenance, system operator, control system, installation and commissioning, design and mechanics
Models:	Scara robots of the G / LS /LS-B / RS series Controls: RC90(-B) / RC180 / RC700(-A)
Content:	 Presentation of the components in the robot system and kinematic structure of the manipulator Aspects of safety technology and accident prevention Explanation of the basic commands for motion control Various options for setting up room points Maintenance of the robot control on the module level Maintenance of the manipulator including disassembly of the most important components Calibrating the robot system Error diagnostics and contacting EPSON Support
Duration:	2 days
Price:	860 euros per person
nber of participants:	3 participants

All participation fees apply for our training centre in Ratingen plus statutory VAT. Lunch and drinks are included in the participation fees.

Prerequisites:

None





EPSON Maintenance Training 3-day

Participants can correctly commission the EPSON robot system with the robot control as well as plan maintenance measures on the manipulator and control and carry out repairs independently.

Target group:	Maintenance, system operator, control system, installation and commissioning, design and mechanics
Models:	Scara robots of the G / LS /LS-B / RS series Controls: RC90(-B) / RC180 / RC700(-A)
Content:	 Presentation of the components in the robot system and kinematic structure of the manipulator Aspects of safety technology and accident prevention Explanation of the basic commands for motion control Various options for setting up room points Maintenance of the robot control on the module level Maintenance of the manipulator including disassembly of the most important components Calibrating the robot system Error diagnostics and contacting EPSON Support
Duration:	3 days
Price:	1.290 euros per person
ber of participants:	4 participants
Prerequisites:	None

Your advantage: We train <u>two systems</u> in one: thus e.g. G series and RS series training can be organised as a single training session. Your saving: One training day per participant.

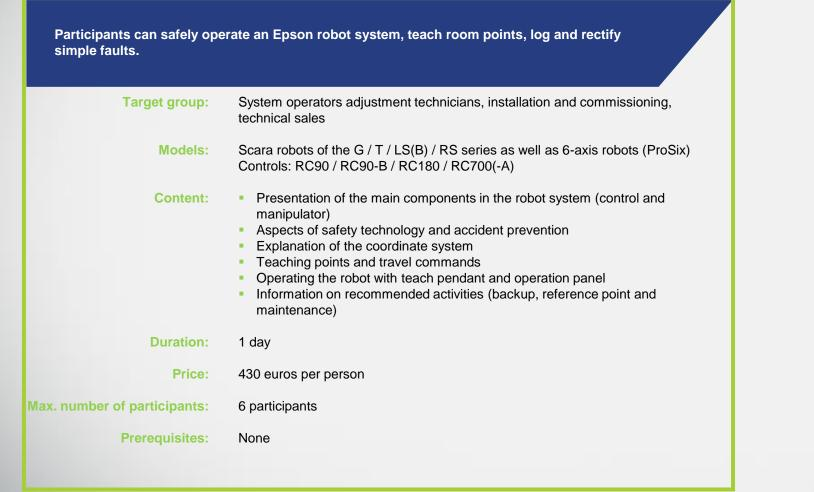


Course module

N/3

All participation fees apply for our training centre in Ratingen plus statutory VAT. Lunch and drinks are included in the participation fees.

EPSON Operator Training



All participation fees apply for our training centre in Ratingen plus statutory VAT. Lunch and drinks are included in the participation fees.





Course module

EPSON VisionGuide for Operators

Participants acquire basic and commissioning the sy	knowledge of EPSON image processing for maintaining, repairing stem.
Target group:	Maintenance personnel
Models:	CV1 / CV2
Content:	 Principles of image processing Introduction to hardware Settings in EPSON RC+ Replacing components Calibration of a stationary camera The training offers an interesting alternation between theory and practical exercises.
Duration:	1 day
Price:	430 euros / person
ax. number of participants:	4 participants
Prerequisites:	Course course module B1 "EPSON RS Operator Training"

All participation fees apply for our training centre in Ratingen plus statutory VAT. Lunch and drinks are included in the participation fees.



Our recommendation: Bring your **own laptop** to the training. You can install the software directly at us – so can have your work tool ready for use straight away.



Course module

BV-B

EPSON RC+ ConveyorTracking for Operators

Participants acquire basic knowledge for repairing, replacing and calibrating the conveyor tracking system in conjunction with the EPSON VisionGuide image processing.


Target group:

Max. n

Maintenance personnel

Content:	 Introduction to hardware Settings in EPSON RC+ Explanation of sensor tracking and camera tracking Calibrating a camera outside the robot working area Calibrating a conveyor tracking system The training offers an interesting alternation between theory and practical exercises.
Duration:	1 day
Price:	430 euros / person
number of participants:	4 participants
Prerequisites:	Course module B1 "EPSON RS Operator Training" plus Course module BV-B "EPSON VisionGuide for Operators"

All participation fees apply for our training centre in Ratingen plus statutory VAT. Lunch and drinks are included in the participation fees.



Our recommendation: Bring your **own laptop** to the training. You can install the software directly at us – so can have your work tool ready for use straight away.



Course module

CV-B

Our small print

REGISTRATION

Registrations and cancellations must be made in writing. Please use the attached form for this:

Email: academy.ms@epson.de

Or visit the website of our EPSON MS Academy at:

https://www.epson.de/robots/

the written order. We reserve the right to postpone the courses offered if the number of participants is too small (< 3 participants), even after confirmation of registration.

A cancellation on your part must be submitted in writing to the above address. The processing fee is 20% of the course fees in the event of a cancellation up to 14 days before the start of the course. After this, the cancellation fee will be 50% of the course fee. You naturally have the option of appointing a substitute participant free of charge.

The participation fees include:

- Training
- Training documents
- Lunch
- Drinks

Arrival and departure costs as well as any hotel expenses must be borne by the participant.

start of the course and cannot be sent in advance. You can find a list of convenient hotels that can be booked in the attachment.

Unfortunately, the course schedules might also occur during the period of the Messe Düsseldorf trade fair. We therefore recommend making a hotel reservation as early as possible.

After completing a course, the participant's qualification will be confirmed with a certificate.

To enable participants to arrive on the first day of the course, the courses will begin at 9:30 am. The following days will then start from 9 am onwards. The course day usually ends between 4 pm and 5 pm.

We shall be pleased to adapt the course duration on the arrival day after discussion and agreement with participants so as to ensure a relaxed arrival.

> EPSON EXCEED YOUR VISION

A reservation can only be made after presenting

The training documents will be handed out at the

Registration for the EPSON Robot Training

Booked training

- Programming Training G/LS/RS/T3 Series/ Extra day 6-axle *) Control RC90/RC180/ RC620/RC700-A *)
- □ Repair and Maintenance Training SCARA: G3 Series /G6/G10/G20 Series/ RS Series/ LS Series
- Control RC90/RC180/ RC620/RC700-A *)
- Maintenance Training ProSix : C3 / C4 Series / C8 Series / S Series / Control RC180/ RC620/RC700-A *)
- Optional Training Image Processing (Vision)
- Programmers D Maintenance
- Optional Training Conveyor Tracking Programmers D Maintenance
- Operator Training G/LS/RS Series with Control RC90/RC180/ RC620/RC700-A *) Simulator / Designer Training
- * Please indicate robot and control type (underline robot type above)

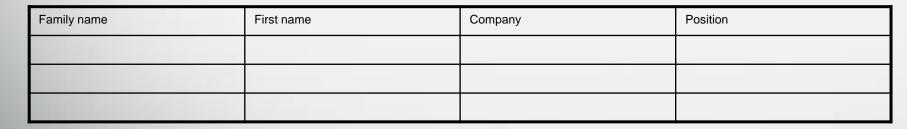
Training schedules

Beginning:.....CW:.....

Names of participants


Please fill out this form fully and send it by email to order.ms@epson.de
Your data
Company:
Address:
Phone:Department:
You order number:
Your email address (important for the confirmation)

Date and signature






Precise House Düsseldorf Airport



approx. 9 min by foot approx.. 2 min by car







Best Western Hotel Breitbach

Highlights P Kostenloser Parkplatz Stadionring 1, 40878 Ratingen Stadionrind 1, 40878 Ratingen Stadionrind 1, 40878 Ratingen

Direction Epson MS Academy: approx. 6 min by car







Sure Hotel by Best Western Ratingen



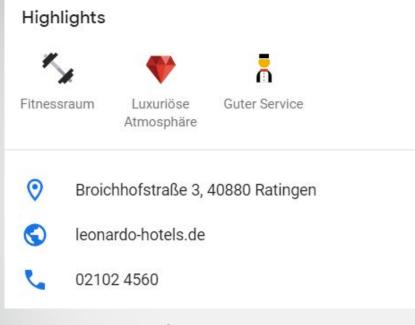
Direction Epson MS Academy: approx. 6 min by car







Leonardo Hotel Düsseldorf Airport - Ratingen



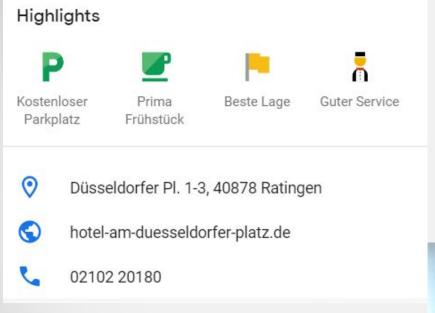
Direction Epson MS Academy: approx. 6 min by car







Hotel Am Düsseldorfer Platz - Ratingen



Direction Epson MS Academy: approx. 7 min by car







Hotel Barbarossa Classic Ratingen

